diago LITTLE SMASHER MANUAL

GUITAR AMP HEAD

LITTLE SMASHER

WARNING: THE DIAGO LITTLE SMASHER IS AN AMPLIFIER, NOT AN EFFECTS PEDAL. ONLY CONNECT THE SPEAKER OUTPUT TO A PASSIVE SPEAKER CABINET. DO NOT CONNECT THE SPEAKER OUTPUT TO ANOTHER AMPLIFIER, EFFECTS PEDAL, MIXER, COMPUTER, COMPUTER INTERFACE, DI BOX OR ANY OTHER KIND OF ACTIVE ELECTRONICS.



Introduction

Thank you for purchasing the Diago Little Smasher, an überportable pedal-sized 5W guitar amp head. It's a great little piece of kit, and we really do hope you love it.

A fully fledged amp head, it's ideal for small gigs, studio and home use. Its four analogue modelled cascading gain stages adjusted by the Gain and Volume controls give a range of tones from chimey clean to plexi-esque rock crunch, and it's designed to work especially well with pedals up front if you need to push it further or want multiple channels. It also has active Bass and Treble controls with a massive + 15dB boost and -30dB cut available on each.

5 Watts doesn't sound like a lot, but it's surprisingly loud and can drive a wide range of cabinets; anything up to a 4x12 which it does with ease. Tired of lugging heavy heads, and combos around; now all you need to take with you is a quitar, pedal board and cab.

Features

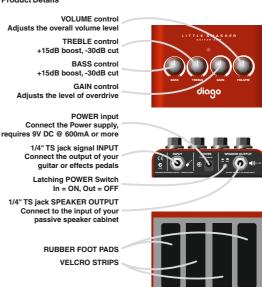
- Pedal-sized and only 600g/21oz
- · 4 analogue modelled cascading gain stages & 5W output power
- 4 controls: Volume | Gain | Treble | Bass
- 2-band active EQ:+15dB/-30dB
- · 4-16 Ohms output impedance
- Thick 2mm / 14 gauge fabricated carbon steel construction

Contents

You should have the following items in your Little Smasher box:

- . 1 x Diago Little Smasher unit
- 1 x Diago Micropower9 9V DC, 1A power supply
- 2 x 20mm wide adhesive backed rubber foot pads
- 2 x Pieces of 25mm wide adhesive backed Velcro
- · This manual....

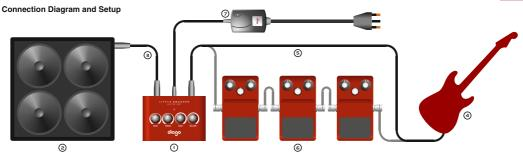
Product Details



Visit the Diago website (www.diago.co.uk) for more comprehensive information on the Little Smasher.

WARNING: THE DIAGO LITTLE SMASHER IS AN AMPLIFIER, NOT AN EFFECTS PEDAL. ONLY CONNECT THE SPEAKER OUTPUT TO A PASSIVE SPEAKER CABINET. DO NOT CONNECT THE SPEAKER OUTPUT TO ANOTHER AMPLIFIER, EFFECTS PEDAL, MIXER, COMPUTER, COMPUTER INTERFACE, DI BOX OR ANY OTHER KIND OF ACTIVE ELECTRONICS.





Connect the 1/4" TS JACK SPEAKER OUTPUT of the Little Smasher ① to a passive speaker cabinet ② with an impedance of 4-16 Ohms, using only an adequately rated speaker cable ③. Do not use a signal cable such as a guitar cable, or similar.

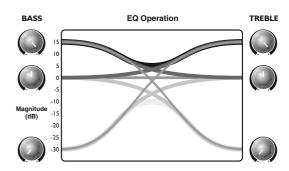
Connect a guitar (4) to the signal input of the Little Smasher using a good quality quitar cable (5), either directly or via your effects pedals (6).

Make sure that the POWER switch on the Little Smasher is OFF (Out) and turn the 4 controls to 12 o'clock / vertical. Turn the guitar volume all the way down.

Connect the included Diago Micropower9 power supply ② to the 2.1mm POWER input socket, and to the AC mains. Turn on the mains power-the Green LED on the Micropower9 should light. Next, press the Little Smasher POWER switch to turn if ON (In). The Little Smasher LED should also light up.

Turn up the guitar volume and alternately play the guitar and adjust the GAIN and VOLUME controls to your taste. They work interactively, so you may need to do this a few times to get what you're looking for.

Finally, play and adjust the TREBLE and BASS controls to give your desired EQ curve. They have a huge range, so experiment to find some settings that you like.



LITTLE SMASHER



Warranty

For our current warranty terms and conditions, please refer to our website at www.diago.co.uk.

Safety

Do not use near water, or install near heat sources. Use only authorised attachments/accessories. Do not service this product yourself. Contact our qualified servicing personnel for servicing or repairs.

Specifications

Little Smasher (LS01)

Input Impedance: 1MOhm
Nominal Input Level: -10dBu
Output Load: 4-16 Ohms

Output Power: 5W RMS clean (before distortion)

Nominal Input Power: 9V DC @ 600 mA

Dimensions: 43mm(H) x 120mm(W) x 86mm(D)

Weight: ~600g

Micropower9 Power Supply (PS10)

Input: 90-264VAC @ 50-60Hz Output: 9V DC @ 1,000 mA

Efficiency: ~80%

Output Barrel: 2.1 x 5.5 x 12mm female barrel, centre -ve Dimensions: 20mm(H) x 44mm(W) x 68mm(D)

Weight: ~200g

Protection: Short circuit and overload protection

Operating Temperature: 0°C to +40°C Storage Temperature: -40°C to +85°C

Approval: CE, FCC, RoHS and WEEE

Technical specifications and appearance subject to change without notice. The information contained herein is correct at the time of printing.

The names of companies, institutions, and publications pictured or mentioned and their respective logos are registered trademarks of their respective owners. Their use neither constitutes a claim of the trademarks by Diago nor affiliation of the trademark owners with Diago.

Diago accepts no liability for any loss which may be suffered by any person who relies wholly or in part upon any description, photograph or statement contained herein.

Colours and specification may vary slightly from product. Products sold are through our authorised dealers only. Distributors and dealers are not agents of Diago, and have absolutely no authority to bind Diago by any express or implied undertaking or representation.

No part of this manual may be reproduced or transmitted in any form or by any means, electronic or mechanical, including photocopying and recording of any kind, for any purpose, without express written permission of Diago Ltd.

DESIGNED BY DIAGO IN THE UK MADE IN CHINA

www.diago.co.uk

Copyright © 2010 Diago Ltd. All rights reserved.