

#### Copyright © 2009 ROLAND CORPORATION All rights reserved. No part of this publication may be reproduced in any form without the written permission of ROLAND CORPORATION.

Before using this unit, carefully read the sections entitled: "USING THE UNIT SAFELY" and "IMPORTANT NOTES." These sections provide important information concerning the proper operation of the unit. Additionally, in order to feel assured that you have gained a good grasp of every feature provided by your new unit, Owner's manual should be read in its entirety. The manual should be saved and kept on hand as a convenient reference.



#### Check the included items As soon as you open the package, check to see that all items are included. If anything is missing, please contact your dealer.

Stand (MDS-4) The parts required to assemble the stand (MDS-4) are listed in the MDS-4 Owner's Manual.













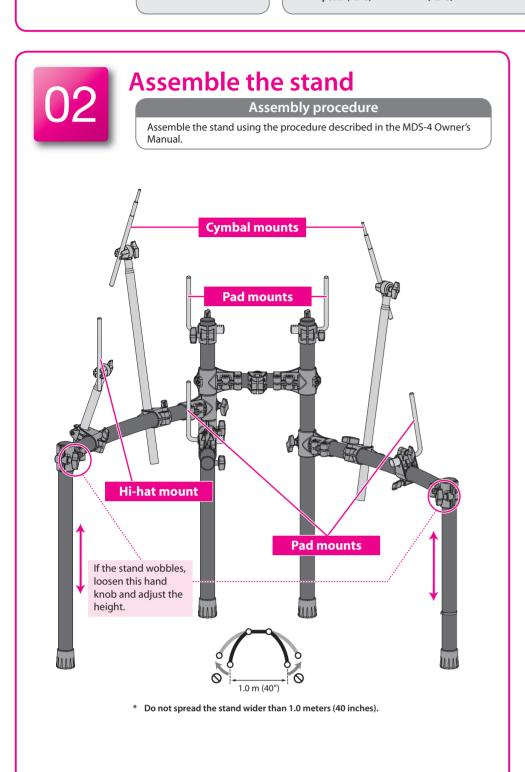
TD-4K parts

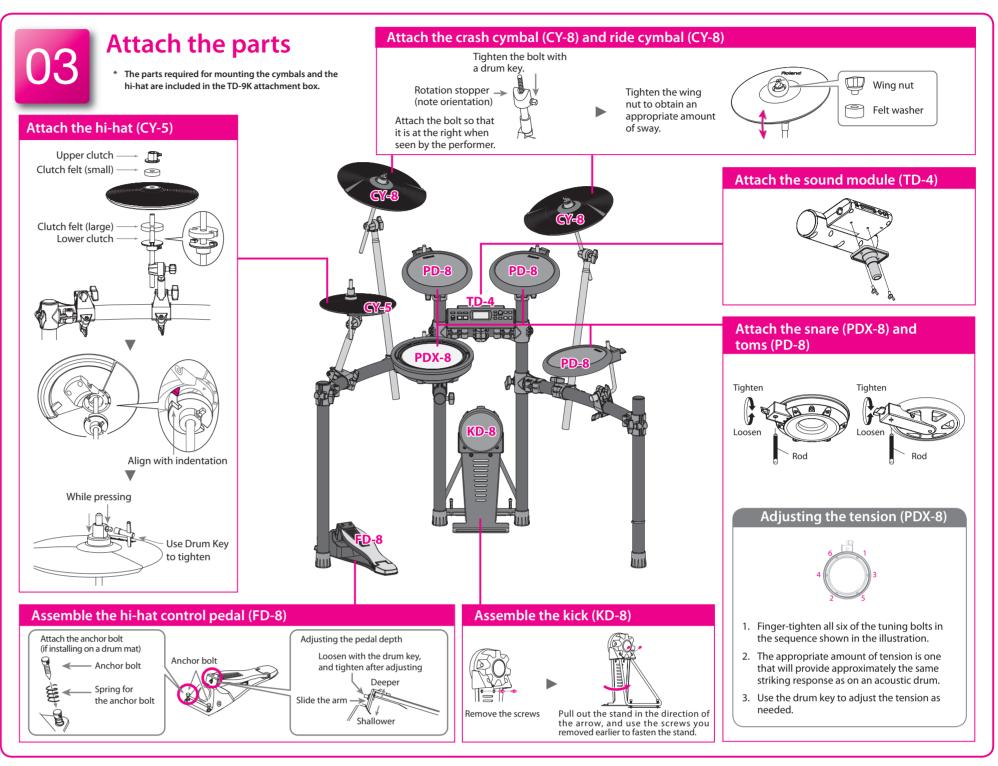
☐ Drum sound module (TD-4)

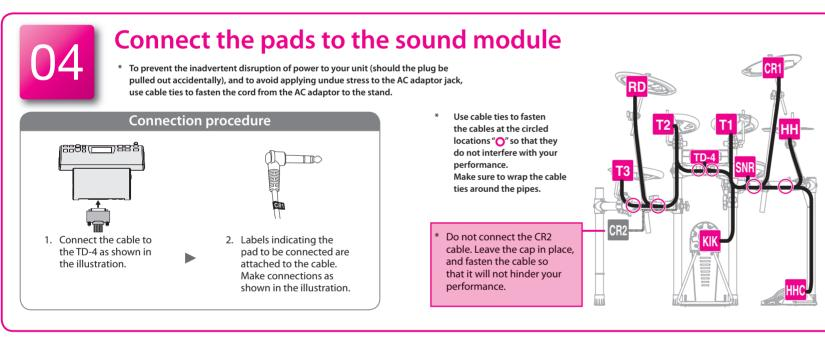


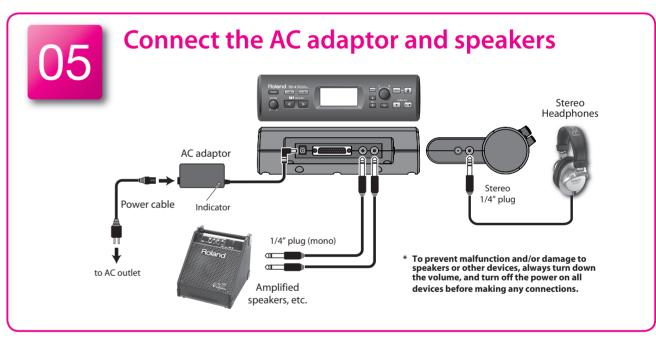


Setup Guide (this document) Owner's Manual









Install the kick pedal securely.

\* The tips of the anchor bolts are

sharp. Handle with care.

in damage to the stand.

\* Take care not to pinch your fingers.

When moving the KD-8, be sure to remove the screws and fold the stand. Transporting the KD-8 while it remains open may subject the

stand to excessive strain and result

Anti-skid tape is affixed to the foot

plate. When transporting the KD-8,

Other side

don't forget to pick up the foot

This completes assembly and connections.

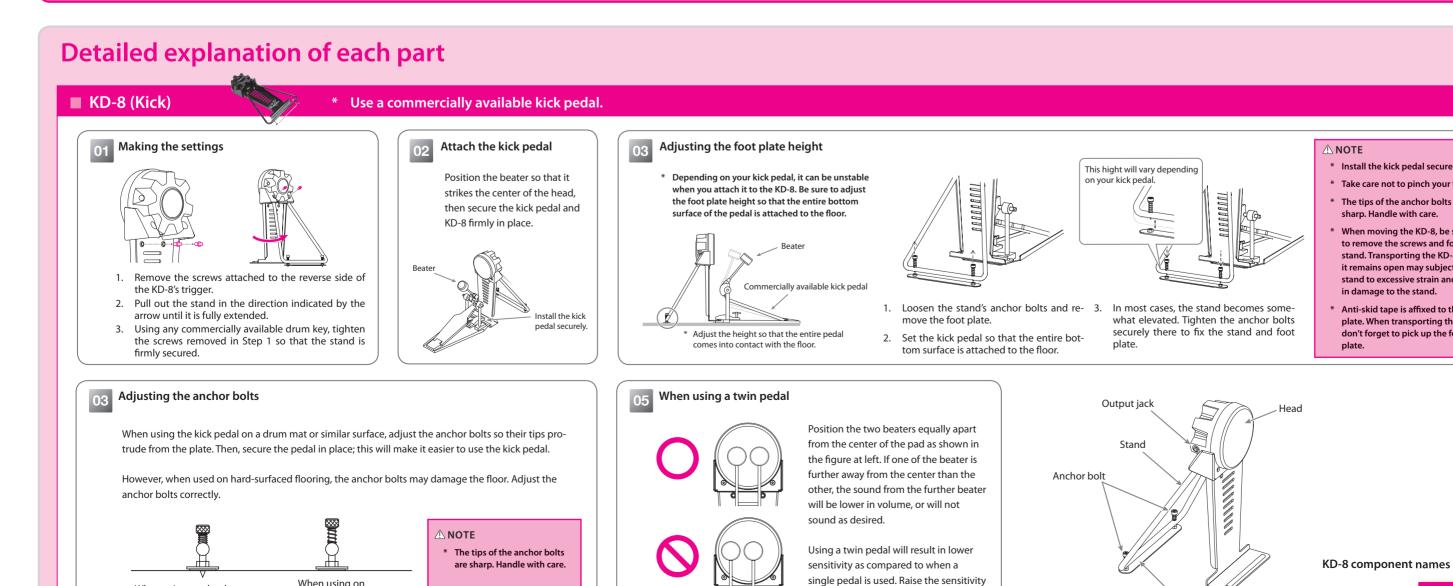
When using on

hard-surfaced flooring

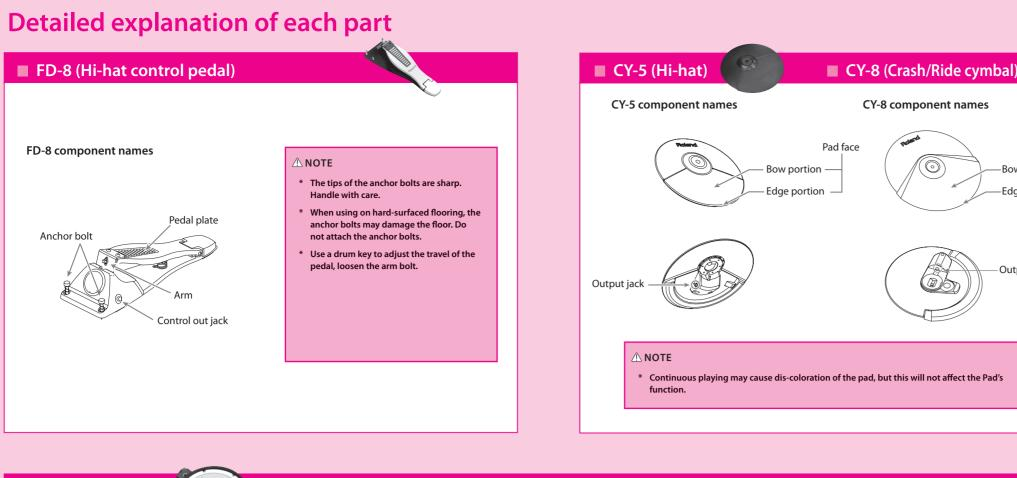
When using on the drum mat

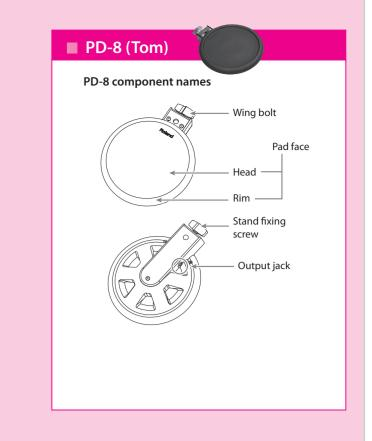
■ When you've finished making connections, turn on the power as described in the TD-4 Owner's Manual, and verify that you can hear sound.

Foot plate



on the sound module.

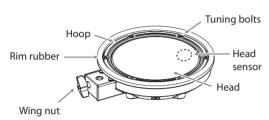


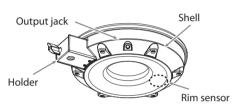


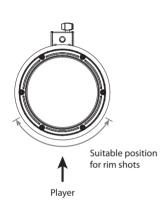




#### **PDX-8 component names**

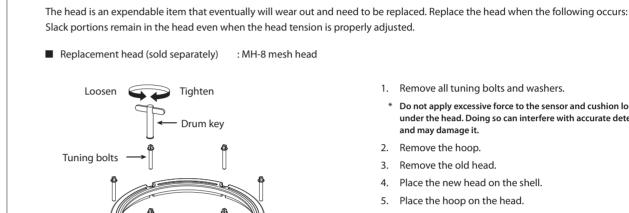






#### **⚠ NOTE**

- \* Be sure to adjust the head tension of the PDX-8 before use.
- \* Striking the head when the head tension is loose may damage the sensor and
- \* Do not apply excessive force to the sensor and cushion located under the head. Doing so can interfere with accurate detection, and may damage it.
- \* Due to the nature of the materials used in the sensor of the PDX-8, changes in room temperature may affect the sensitivity of the sensor.
- The rim rubber is one component that eventually wears out (depending on the number and strength of the rim shots performed), and will require replacement. Rim shots may not be performed correctly when the rim rubber is worn out. If this occurs, replace the rim rubber. Consult Roland Service for more on replacing the rim rubber.



Head

Shell

Rim rubbei

Pad face

-Bow portion

-Edge portion

Output jack

- \* Do not apply excessive force to the sensor and cushion located under the head. Doing so can interfere with accurate detection, and may damage it.
- 2. Remove the hoop.

Head replacement procedure

- 4. Place the new head on the shell.
- 5. Place the hoop on the head.
- 6. Attach the tuning bolts to the hoop and shell.
- 7. Adjust the head tension. For details, refer to the explanation on the opposite side of this leaflet.

#### **USING THE UNIT SAFELY**

INSTRUCTIONS FOR THE PREVENTION OF FIRE, ELECTRIC SHOCK, OR INJURY TO PERSONS

About 🗘 WARNING and 🗘 CAUTION Notices Used for instructions intended to alert the user to the risk of death or severe injury should the unit be used improperly. **<b>⚠WARNING** user to the risk of injury or mater

Used for instructions intended to alert the damage should the unit be used improperly. **A** CAUTION

\* Material damage refers to damage or other adverse effects caused with respect to the home and all its furnishings, as well to domestic animals or pets.

The $\Delta$ symbol alerts the user to important instructions or warnings. The specific meaning of the symbol is determined by the design contained within the triangle. In the case of the symbol at left, it is used for general cautions, warnings, or alerts to danger. The  $\bigcirc$  symbol alerts the user to items that must never be

carried out (are forbidden). The specific thing that must not be done is indicated by the design contained within the circle. In the case of the symbol at left, it means that the unit must never be disassembled.

plug must be unplugged from the outlet.

**A** CAUTION

#### The symbol alerts the user to things that must be carried out. The specific thing that must be done is indicated by the design contained within the circle. In the

#### **6** case of the symbol at left, it means that the power-cord

Try to prevent cords and cables from

becoming entangled. Also, all cords and

cables should be placed so they are out

Never climb on top of, nor place heavy

washers, screws, anchor bolts, etc., keep

them in a safe place out of children's

reach, so there is no chance of them

Should you remove remove nuts,

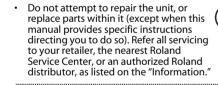
being swallowed accidentally.

objects on the unit.

## ALWAYS OBSERVE THE FOLLOWING

## **⚠WARNING**

Do not open or perform any internal modifications on the unit. (The only exception would be where this manual provides specific instructions which should be followed in order to put in place user-installable options.)



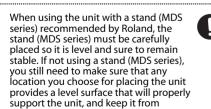
Never install the unit in any of the following locations.

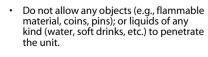
Subject to temperature extremes (e.g., direct sunlight in an enclosed vehicle, near a heating duct, on top of heat-

generating equipment); or are Damp (e.g., baths, washrooms, on wet floors); or are

Exposed to steam or smoke; or are Subject to salt exposure; or are

- Humid; or are
- Exposed to rain; or are
- Dusty or sandy; or are
- Subject to high levels of vibration and
- This unit should be used only with a This unit should be used only with a stand (MDS series) that is recommended







In households with small children, an adult should provide supervision until the child is capable of following all the rules essential for the safe operation of the unit.



Do not drop the unit.

wobbling.



## **IMPORTANT NOTES**

#### **Placement**

- Do not expose the unit to direct sunlight, place it near devices that radiate heat, leave if inside an enclosed vehicle, or otherwise subject it to temperature extremes. Excessive heat can deform or discolor the unit.
- Do not allow rubber, vinyl, or similar materials to remain on the unit for long periods of time. Such obiects can discolor or otherwise harmfully affect the finish.
- When setting up or storing this unit, be careful so the fingers used to grasp the stand don't get pinched. Also, take care that the stand does not become unbalanced and fall over or fall against you.

## Maintenance

- For everyday cleaning wipe the unit with a soft, dry cloth or one that has been slightly dampened with water. To remove stubborn dirt, use a cloth impregnated with a mild non-abrasive detergent. Afterwards, be sure to wipe the unit thoroughly with a soft, dry
- Never use benzine, thinners, alcohol or solvents of any kind, to avoid the possibility of discoloration and/or deformation.

# **Additional Precautions**

- Use a reasonable amount of care when using the unit's buttons, sliders, or other controls; and when using its jacks and connectors. Rough handling can lead to malfunctions
- When connecting / disconnecting all cables, grasp the connector itself—never pull on the cable. This way you will avoid causing shorts, or damage to the cable's internal elements.
- To avoid disturbing your neighbors, try to keep the unit's volume at reasonable levels. You may prefer to use headphones, so you do not need to be concerned about those around you (especially when it is late at night).
- This instrument is designed to minimize the extraneous sounds produced when it's played. However, since sound vibrations can be transmitted through floors and walls to a greater degree than expected, take care not to allow these sounds to become a nuisance to neighbors, especially when performing at night and when using headphones.
- Some connection cables contain resistors. Do not use cables that incorporate resistors for connecting to this unit. The use of such cables can cause the sound level to be extremely low, or impossible to hear. For information on cable specifications, contact the manufac-
- The rubber portion of the striking surface is treated with a preservative to maintain its performance. With the passage of time, this preservative may appear on the surface as a white stain, or reveal how the pads were struck during product testing. This does not affect the performance or functionality of the product, and you may continue using it with
- Continuous playing may cause dis-coloration of the pad, but this will not affect the Pad's
- · In the interest of product improvement, the specifications and/or appearance of this unit are subject to change without prior notice.

# For EU Countries

This symbol indicates that in EU countries, this product must be collected separately from household waste, as defined in each region. Products bearing this symbol must not be discarded together with household waste. UK Œ Dieses Symbol bedeutet, dass dieses Produkt in EU-Ländern getrennt Dieses Symbol bedeutet, dass dieses froduct in Der-Lamouri gerein-vom Hausmüll gesammelt werden muss gemäß den regionalen Bestimmungen. Mit diesem Symbol gekennzeichnete Produkte dürfen nicht zusammen mit den Hausmüll entsorgt werden.

Ce symbole indique que dans les pays de l'Union européenne, ce produit doit être collecté séparément des ordures ménagères selon les directives en vigueur dans chacun de ces pays. Les produits portant ce symbole ne doivent pas être mis au rebut avec les ordures ménagères. Œ Symbole in duver in pas cue inis au reout avec res ordures ineragetes. Questo simbolo indica che nei paesi della Comunità europea questo prodotto deve essere smaltito separatamente dai normali rifiuti domest secondo la legislazione in vigore in ciascun paese. I prodotti che ripor questo simbolo non devono essere smaltiti insieme ai rifiuti domestici Ai sensi dell'art. 13 del D.Lgs. 25 luglio 2005 n. 151. •

ste símbolo indica que en los países de la Unión Europea este producto ibe recogerse aparte de los residuos domésticos, tal como esté gulado en cada zona. Los productos con este símbolo no se deben positar con los residuos domésticos. ES de

Este símbolo indica que nos países da UE, a recolha deste produto deverá ser feita separadamente do lixo doméstico, de acordo com os regulamentos de cada região. Os produtos que apresentem este símbolo não deverão ser eliminados juntamente com o lixo doméstico. **e** 

Dit symbool geeft aan dat in landen van de EU dit product gescheiden van huishoudelijk afval moet worden aangeboden, zoals bepaald per gemeente of regio. Producten die van dit symbool zijn voorzien, nogen niet samen met huishoudelijk afval worden verwijderd. tte symbol angiver, at i EU-lande skal dette produkt opsamles adskilt husholdningsaffäld, som defineret i hver enkelt region. Produkter d dette symbol må ikke smides ud sammen med husholdningsaffald. DK

NO

Dette symbolet indikerer at produktet må behandles som spesialavfall i EU-land, iht, til retningslinjer for den enkelte regionen, og ikke kastes sammen med vanlig husholdningsavfall. Produkter som er merket med dette symbolet, må ikke kastes sammen med vanlig husholdningsavfall.

- mbolen anger att i EU-länder måste den här produkten kasseras parat från hushållsavfall, i enlighet med varje regions bestämmels odukter med den här symbolen får inte kasseras tillsammans med shållsavfall.
- mä merkintä ilmaisee, että tuote on EU-maissa kerättävä erillään titalousjätteistä kunkin alueen voimassa olevien määräysten ukaisesti. Tällä merkinnällä varustettuja tuotteita ei saa hävittää titalousjätteiden mukana.
- a szimbólum azt jelenti, hogy az Európai Unióban ezt a terméket a batartási hulladéktól elkülönítve, az adott régióban érvényes bályozás szerint kell gyűjteni. Az ezzel a szimbólummal ellátott nékeket nem szabad a háztartási hulladék közé dobni. ymbol oznacza, że zgodnie z regulacjami w odpowiednim regionie, w rajach UE produktu nie należy wyrzucać z odpadami domowymi. roduktów opatrzonych tym symbolem nie można utylizować razem z łpadami domowymi.
- fento symbol udává, že v zemích EU musí být tento výrobek sbírán odděleně od domácího odpadu, jak je určeno pro každý region. Výrobky nesoucí tento symbol se nesmí vyhazovat spolu s domácím odpadem. Tento symbol vyjadruje, že v krajinách EÚ sa musí zber tohto produkti vykonávať oddelene od domového odpadu, podľa nariadení platných v konkrétnej krajine. Produkty s týmto symbolom sa nesmú vyhadzovať spolu s domovým odpadom.
- ee sümbol näitab, et EL-i maades tuleb see toode olemprügist eraldi oguda, nii nagu on igas piirkonnas määratletud. Selle sümboliga närgitud tooteid ei tohi ära visata koos olmeprügiga.
- Šis simbolis rodo, kad ES šalyse šis produktas turi būti surenkamas stskirai nuo buitinių atliekų, kaip nustatyta kiekviename regione. Šiuc imboliu paženklinti produktai neturi būti išmetami kartu su buitinėmi nakomis. is simbols norāda, ka ES valstīs šo produktu jāievāc atsevišķi no ājsaimniecības atkritumiem, kā noteikts katrā reģionā. Produktus ar š mbolu nedrīkst izmest kopā ar mājsaimniecības atkritumiem.
- Ta simbol označuje, da je treba proizvod v državah EU zbirati ločeno od gospodinjskih odpadkov, tako kot je določeno v vsaki regiji. Proizvoda s tem znakom ni dovoljeno odlagati skupaj z gospodinjskimi odpadki.

For C.A. US (Proposition 65) -

WARNING This product contains chemicals known to cause cancer, birth defects and other reproductive harm, including lead.

# 有关产品中所含有害物质的说明

本资料就本公司产品中所含的特定有害物质及其安全性予以说明。 本资料适用于2007年3月1日以后本公司所制造的产品。

## 环保使用期限



此标志适用于在中国国内销售的电子信息产品,表示环保使用期限的年数。所谓环保使用期限是指在自制造日起的规 定期限内,产品中所含的有害物质不致引起环境污染,不会对人身、财产造成严重的不良影响。 环保使用期限仅在谫昭产品使用说明书, 正确使用产品的条件下才有效。

有毒有害物质或元素

For China

**PHILIPPINES** 

SINGAPORE SWEE LEE MUSIC COMPANY PTE. LTD. 150 Sims Drive

SINGAPORE 387381

TAIWAN ROLAND TAIWAN

TAIWAN, R.O.C. TEL: (02) 2561 3339

AUSTRALIA/

CENTRAL/LATIN

AMERICA

不当的使用, 将会导致有害物质泄漏的危险

# 产品中有毒有害物质或元素的名称及含量

部件名称	14 -4 14 14 14 14 14 14 14 14					
	铅(Pb)	汞(Hg)	镉(Cd)	六价铬(Cr(VI))	多溴联苯(PBB)	多溴二苯醚(PBDE)
外壳 (壳体)	×	0	0	0	0	0
电子部件(印刷电路板等)	×	0	×	0	0	0
附件(电源线、交流适配器等)	×	0	0	0	0	0
〇:表示该有毒有害物质在该部件所有均质材料中的含量均在 SJ/T11363-2006 标准规定的限量要求以下。						
×:表示该有毒有害物质至少在该部件的某一均质材料中的含量超出 SJ/T11363-2006 标准规定的限量要求。						
因根据现有的技术水平,还没有什么物质能够代替它。						

# Information

When you need repair service, call your nearest Roland Service Center or authorized Roland distributor in your country as shown below

#### (AFRICA) EGYPT

Street, ARD E1 Golf, Heliop Cairo 11341, EGYPT TEL: (022)-418-5531

REUNION Maison FO - YAM Marcel 25 Rue Jules Hermann, SOUTH AFRICA

Pty)Ltd. 2 ASTRON ROAD DENVER

Paul Bothner(PTY)Ltd. Royal Cape Park, Unit 24 Londonderry Road, Ottery 780 Cape Town, SOUTH AFRICA TEL: (021) 799 4900

#### (ASIA) AUSTRALIA/ CHINA NEW ZEALAND Co.,Ltd. 5F. No.1500 Pingliang Road Roland Corporatio Australia Pty.,Ltd.

AUSTRALIA Roland Shanghai Electronic Co.,Ltd. Co.,Ltd. (BEIJING OFFICE) 10F. No.18 3 Section A Chaoyang District Beij 100011 CHINA TEL: (010) 6426-5050

HONG KONG **ARGENTINA** Av.Santa Fe 2055 (1123) Buenos Aires HONG KONG TEL: 2415 0911

TEL: (011) 4508-2700 **BARBADOS** INDIA

BRAZIL

Roland Brasil Ltda

Rivera Digitec (India) Pvt. Ltd. 411, Nirman Kendra Mahalaxmi Flats Compound Off. Dr. Edwin Moses Road, Mumbai-400011, INDIA TEL: (022) 2493 INDONESIA CHILE cial Fancy II S.A. Rut.: 96.919.420-1 Nataniel Cox #739, 4th Floor

Cosmos Corporation 1461-9, Seocho-Dong, Seocho Ku, Seoul, KOREA TEL: (02) 3486-8855 COLOMBIA Centro Musical Ltda. Cra 43 B No 25 A 41 Bododega MALAYSIA Roland Asia Pacific Sdn. Bhd. 45-1, Block C2, Jalan PJU 1/39, Dataran Prima, 47301 Petaling VIET NAM

**KOREA** 

VIET NAM TEL: 9316540

COSTA RICA San Jose, COSTA RICA TEL: 258-0211

CURACAO DOMINICAN REPUBLIC

**ECUADOR** ENTERPRISE CO., LTD. Room 5, 9fl. No. 112 Chung Shan N.Road Sec.2, Taipei, EL SALVADOR OMNI MUSIC

EL SALVADOR GUATEMALA NEW ZEALAND

Musique & Son Z.I.Les Mangle 97232 Le Lamantin Martinique F.W.I. TEL: 596 596 42686

MEXICO

D.F. MEXICO NICARAGUA

PANAMA PARAGUAY

PERU

TRINIDAD

IRELAND Roland Ireland G2 Calmount Park, Calr Avenue, Dublin 12 Republic of IRELAND TEL: (01) 4294444 ITALY Roland Italy S. p. A. Viale delle Industrie

HUNGARY

**URUGUAY** eo. URUGUAY Montevideo, CTC TEL: (02) 924-2335 VENEZUELA

**POLAND** ROLAND POLSKA SP. Z O.O. Allegro, C.A. Av.las industrias edf. Guitar PL-03 664 Warszawa POLAND TEL: (022) 679 4419 Caracas, Venezuela TEL: (212) 244-1122 PORTUGAL Roland Iberia, S.L. Portugal Office Cais das Pedras, 8/9-1 Dto 4050-465, Porto, PORTUGAL TEL: 22 608 00 60 **EUROPE** AUSTRIA

**NORWAY** 

Lilleaker N-0216 Oslo NORWAY TEL: 2273 0074

**JORDAN** 

KUWAIT

LEBANON

**OMAN** 

QATAR

MUSIC HOUSE CO. LTD. FREDDY FOR MUSIC

ASA HUSAIN AL-YOUSIFI

P.O.Box 126 (Safat) 13002

Bldg., Achrafieh, P.O.Box: 16-

TALENTZ CENTRE L.L.C.

Al Emadi Co. (Badie Studio &

P.O. Box 62, Doha, QATAR FEL: 4423-554

Technical Light & Sound

Damascus, SYRIA TEL: (011) 223-5384

Rawda, Abdul Qader Jazairi St Bldg. No. 21, P.O.BOX 13520,

ZUHAL DIS TICARET A.S. Galip Dede Cad. No.37

Beyoglu - Istanbul / TURKEY TEL: (0212) 249 85 10

lo. 14, Ground Floor, Dubai,

NORTH AMERICA

CANADA Roland Canada Ltd. (Head Office) 5480 Parkwood Way Richmond B. C., V6V 2M4 CANADA TEL: (604) 270 6626

Roland Canada Ltd.

(Toronto Office) 170 Admiral Boulevard Mississauga On L5T 2N6 CANADA TEL: (905) 362 9707

U.A.E.
Zak Electronics & Music
Instruments Co. L.L.C.
Zabeel Road, Al Sheroog

SAUDI ARABIA

aDawliah Univ

Electronics APL Behind Pizza Inn Prince Turkey Str

PO BOX 2154,

SYRIA

TURKEY

CANADA

Beirut, LEBANON TEL: (01) 20-1441

P. O. Box 922846 Amman 11192 JORDAN TEL: (06) 5692696

Roland Elektronisch **ROMANIA** Austrian Office Eduard-Bodem-Gasse A-6020 Innsbruck, AU TEL: (0512) 26 44 260 BELGIUM/FRANCE/ RUSSIA HOLLAND/

Dorozhnaya ul.3,korp.6 117 545 Moscow, RUSSIA TEL: (095) 981-4967 SLOVAKIA DAN Acoustic s.r.o. Povazská 18. SK - 940 01 Nové Zámky TEL: (035) 6424 330 CZECH REPUBLIC DISTRIBUTOR s.r.o

SWEDEN

**SWITZERLAND** 

UKRAINE

andstrasse 5, Postfach,

RHYTHMICS Ltd.

Roland Scandinavia A/S SWEDISH SALES OFFICE

CZECH REP. TEL: (2) 830 20270 DENMARK

TEL: (014) 57581

ART-CENTAR

CZECH REP.

CROATIA

**FINLAND** GERMANY

P.O.Box: 37-a. Nedecey Str. 30 UA - 89600 Mukache UKRAINE TEL: (03131) 414-40 Roland Elektronische Musikinstrumente HmbH Oststrasse 96, 22844 Norderstedt, GERMANY TEL: (040) 52 60090 UNITED KINGDOM Roland (U.K.) Ltd. GREECE/CYPRUS STOLLAS S.A TED KINGDOM Music Sound Light 155, New National Roa Patras 26442, GREECE TEL: 2610 435400

MIDDLE EAST **BAHRAIN** 

ISRAEL Halilit P. Greenspoon & Sons Ltd. 8 Retzif Ha'alia Hashnia St.

U. S. A. TEL: (323) 890 3700

As of Oct. 1, 2007 (ROLAND)