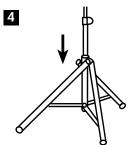
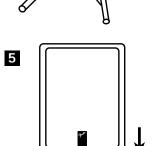
YOUR FENDER® PASSPORT TRIPOD SPEAKER STAND

The Passport tripod speaker stand is constructed from rugged anodized aluminum allov tubing and is specially designed to support the Passport loudspeaker enclosures. Because loudspeaker enclosures placed on the Passport tripod speaker stand could be damaged or cause bodily harm if they fall, please read through these instructions and heed all caution and safety warnings.

IMPORTANT

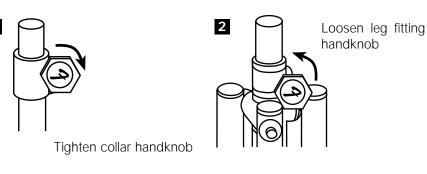
When setting up your Passport tripod speaker stand, make sure it is placed on a dry, flat and secure surface. Also, when placing, raising or lowering gear on the Passport tripod speaker stand, it is recommended that at least two people undertake these procedures. THE FENDER PASSPORT TRIPOD SPEAKER STAND IS DESIGNED FOR USE WITH PASSPORT OR OTHER LIGHTWEIGHT LOUDSPEAKER ENCLOSURES. THIS STAND IS NOT RECOMMENDED FOR LOUDSPEAKERS WEIGHING IN EXCESS OF 35 lbs. (15.9 kg).

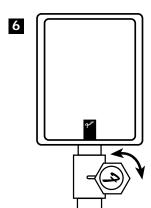




Turn tripod upright and slide leg fitting to adjust the width of the leg spread until the center pole is approximately 1/4" (64 mm) from the floor. This will ensure the Passport tripod speaker stand is at its maximum footprint (Using a smaller footprint will adversely affect the stability of the unit). Tighten the handknob.

Place your speaker on the stand. Remember to secure all wires coming from the Passport tripod speaker stand for reasons of both safety and good presentation (loose wires can be tripped on and give a cluttered, unprofessional appearance).





Loosen collar handknob and raise equipment to the desired height. Do not extend the center pole more than 36" (91.4 cm) above the locking collar support. Re-tighten handknob and check the stability of the unit at the desired height setting.



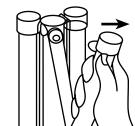
REMEMBER ...

Check to ensure that all handknobs are secure when supporting equipment.

Always loosen handknobs with caution.

Clean your Passport tripod speaker stand Tripod using a damp cloth or any non-abrasive cleaner.

Make sure that speakers are securely mounted on the stand. Use ONLY loudspeaker enclosures weighing less than 35 lbs. (15.9 kg) with this unit.



tripod upside Turn down and pivot legs out.

3