ΕN

LK-S250 Casiotone

Quick Start Guide

After reading this document, keep it in a safe place along with the warranty certificate. Be sure to read the "Safety Precautions" in the separate "READ THIS!" sheet, and use the product correctly.

For more detailed information about the product and its operation, visit the CASIO website by accessing the nearby QR code or the URL below.

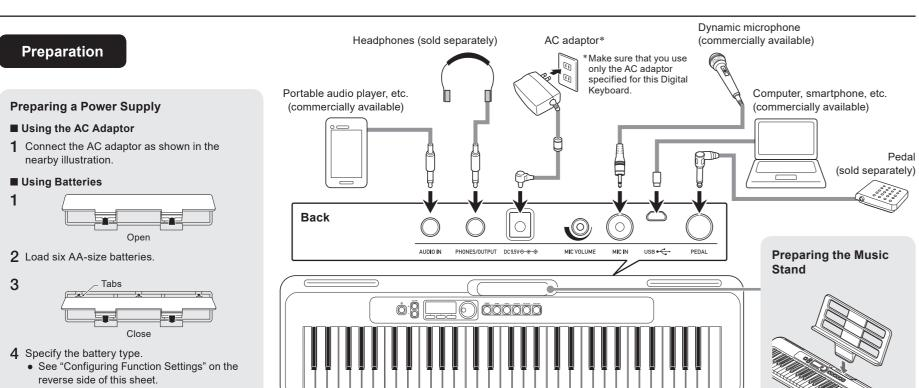
Available Information: User's Guide, Music Scores, etc.

https://support.casio.com/global/en/emi/manual/LK-S250/



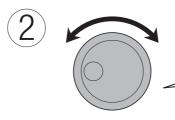
Included Accessories

- Music Stand Leaflets
- READ THIS! Sheet
- Other (Warranty, etc.) Items included as accessories are subject to change without notice.



Selecting a Tone





Category	No.	Category	No.
PIANO	001 - 014	BRASS	121 - 140
ELECTRIC PIANO	015 - 028	REED/PIPE	141 - 165
CHROMATIC PERC.	029 - 042	SYNTH-LEAD	166 - 202
ORGAN	043 - 064	SYNTH-PAD	203 - 242
GUITAR	065 - 078	INDIAN	243 - 253
BASS	079 - 088	ETHNIC	254 - 266
STR/ORCHESTRA	089 - 100	GM TONES	267 - 394
ENSEMBLE	101 - 120	DRUM SET	395 - 400

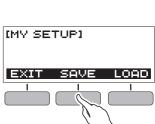
Saving and Loading Instrument Settings

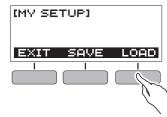
To save to My Setups





To load from My Setups

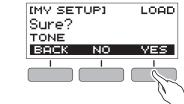


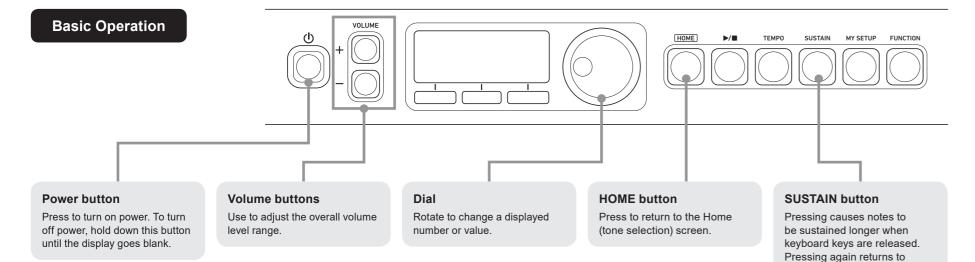


3

(MY SETUP) Sure? TONE	SAVE
BACK NO	YES

3





Auto Power Off

Automatically turns off power after 30 minutes of non-use. (On, Off switchable)

3

Sustains notes played while the pedal is depressed. Even if the keys played are released, notes are sustained as if the kevs remain pressed, until the pedal is released.

Touch Response

Pressing a key harder produces louder sound, while a softer key press produces softer sound

Lighted Keys

Keyboard keys light when pressed, or to indicate melody note during song playback. (On, Off switchable)

Microphone


unsustained notes.

Input voice is output by the instrument. Volume can be controlled using the knob on the back

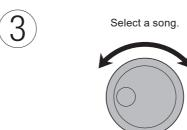
Playing a Built-in Song











Category	No.
PIANO/CLASSICS	01 - 30
EVENT	31 - 35
WORLD	36 - 60

To play the song





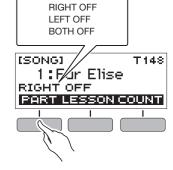
(SONG)	T148
1:Fur Elise	
M1	B1
PART REW	FF
(/ /

Skip forward

T148

To practice a particular part





RIGHT OFF:

Right-hand part muted for right-hand part practice

Left-hand part muted for left-hand part practice BOTH OFF:

Both-hand parts muted for both-hand practice







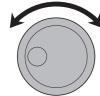
Sounding the Metronome

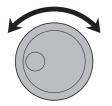


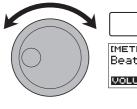


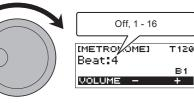








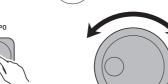


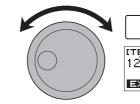


Specify a beat value.

Changing the Tempo







20 - 255	
ГТЕ 1РОЗ 120	T120
EXIT -	+



To sound a count

(SONG)

1:Fur Elise PART LESSON COUNT

Mastering Lesson Songs



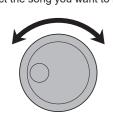








Select the song you want to learn.





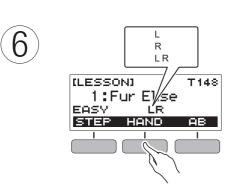


FASY. Press any keyboard key following the keys that liaht

LISTEN: Listen to the example until you remember the song. WATCH:

Play while watching the keys that light. REMEMBER:

Play without keyboard lighting.

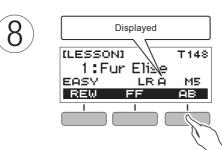


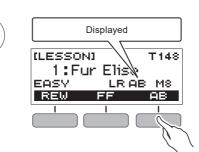
L: Left-hand part lesson R: Right-hand part lesson LR: Both-part lesson

9



Looping Specific Song Measures for Practice





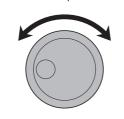
Enjoy DJ Play in the Dance Music Mode



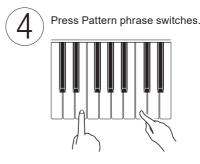








Category	No.
EDM	01 - 35
HOUSE	36 - 45
HIP-HOP	46 - 50



• You can also start or stop phrase play by pressing the

To use a Dance Music voice



Press a Voice Switch





To initialize a setting Select "Initialize"

Configuring Function Settings

Function name

Battéry

Alkaline

(FUNCTION)

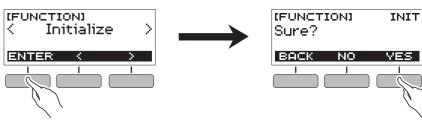
BACK -

[FUNCTION] /

EXIT <



3



Select a function

Change the setting value.

Batt/éry

Alkáline

For information about functions, refer to the

the CASIO Website.

User's Guide available on

Example: To specify the

Alkaline: Alkaline batteries

Ni-MH: Rechargeable nickel metal hydride batteries

battery type

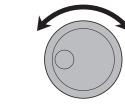
Playing a Rhythm













16 BEAT

BALLAD

DANCE

POPS



Select a rhythm.



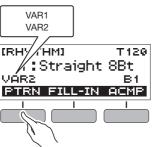
003 - 005

006 - 009

010 - 013

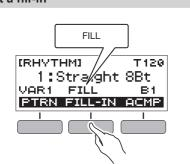
014 - 016

To change the pattern

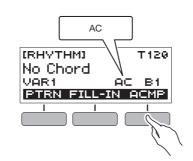


[RHY/HM] PTRN FILL-IN ACMP

To insert a fill-in



To sound the accompaniment pattern with

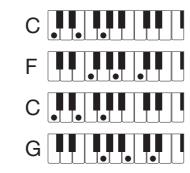


Use the chord input keyboard to play chords.



Chord Progression Example Input the following chords for the progression:

Inputting a chord when there is a change from one measure



Product Specifications

Model: LK-S250

Keyboard: 61 keys Touch Response: 2 levels, Off

Lighted Keys: Maximum number of keys simultaneously lit: 4, can be turned off

Maximum polyphony: 48 tones

Sound Source: 400 preset tones (1 stereo piano tone)

Effects: Reverb (10 types, Off) Metronome: Bell sound off, 1 to 16

beats; Tempo Range: 20 to 255 Song Bank: 60 preset songs; Part Off Function: Left-hand, right-hand, bothhand

Lesson Function: 4 lesson types (EASY, LISTEN, WATCH, REMEMBER); Left-hand, right-hand, both-hand lesson parts; AB repeat; next note guide; evaluation points

Auto Accompaniment: 77 preset rhythms, 77 one-touch presets, INTRO. ENDING; chord input mode switching

Dance Music Mode: 50 preset patterns; Dance Music effects

Demo Function: Looped play of all builtin Song Bank songs (60 songs) **Function Volume Adjustment:**

Metronome, Rhythm, Song, Dance Other Functions: Transpose (±1 octave;

415.5 to 465.9 Hz; Default = 440.0 Hz) APP Function: iOS, Android (Connects via USB port)

-12 to 0 to +12 semitones), Tuning (A4 =

Input/Output Terminals:

PHONES/OUTPUT jack: Stereo mini jack (3.5mm); MIC IN jack: Standard jack (6.3mm) (Input impedance: 3kΩ, Input sensitivity: 10mV); AUDIO IN jack: Stereo mini jack (3.5mm) (Input impedance: 10kΩ, Input sensitivity: 200mV); USB port: micro B; PEDAL jack: Standard jack (6.3mm) (Pedal sustain sostenuto soft start/stop)

Power Jack: 9.5VDC

Power Supply: 2-Way Power; 6 AAsize alkaline batteries or AA-size rechargeable nickel metal hydride batteries, Continuous operation: approximately 8 hours (alkaline batteries), approximately 7 hours (rechargeable nickel metal hydride batteries)*, actual battery life may be shorter depending on battery type, performance style, or operation environment; AD-E95100L AC adaptor (JEITA Standard, with unified polarity plug), 30-minute Auto Power Off (Can be disabled.)

* Measured values while using eneloop batteries. eneloop is a trademark of Panasonic

Corporation. Speakers: 13 cm × 6 cm (oval) × 2 (Output: 2.5W+2.5W)

Power consumption: 9.5V --- 5.5W

LCD: Adjustable contrast

Dimensions: $93.0(W) \times 25.6(D) \times 7.3(H)$ cm (36 5/8 × 10 1/16 × 2 7/8 inch)

Weight: Approximately 3.4kg (7.5 lbs) (Excluding batteries)

Specifications and designs are subject to change without notice.

- Any reproduction of the contents of this manual, either in part or its entirety, is prohibited. Except for your own, personal use, any other use of the contents of this manual without the consent of CASIO is prohibited under copyright laws.
- IN NO EVENT SHALL CASIO BE LIABLE FOR ANY DAMAGES WHATSOEVER (INCLUDING, WITHOUT LIMITATION, DAMAGES FOR LOSS OF PROFITS, BUSINESS INTERRUPTION, LOSS OF INFORMATION) ARISING OUT OF THE USE OF OR INABILITY TO USE THIS MANUAL OR PRODUCT, EVEN IF CASIO HAS BEEN ADVISED OF THE POSSIBILITY OF SUCH DAMAGES.
- The contents of this manual are subject to change without notice
- Company and product names used in this manual may be registered trademarks of others.

Declaration of Conformity

Model Number: LK-S250 Trade Name: CASIO COMPUTER CO., LTD.

Responsible party: CASIO AMERICA, INC.

Address: 570 MT. PLEASANT AVENUE, DOVER, NEW JERSEY 07801 Telephone number: 973-361-5400

This device complies with Part 15 of the FCC Rules, Operation is subject to the following two conditions:

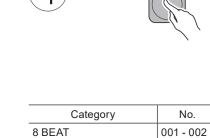
(1) This device may not cause harmful interference, and (2) this device must accept any interference received, including interference that may cause undesired operation

A labels rating is affixed to the bottom of the product.

CASIO COMPUTER CO., LTD.

6-2, Hon-machi 1-chome Shibuya-ku, Tokyo 151-8543, Japan

> C MA1905-A Printed in China © 2019 CASIO COMPUTER CO., LTD.



_		
	Category	No.
_	ROCK	017 - 020
	JAZZ	021 - 024
	EUROPEAN	025 - 032
	LATIN	033 - 044
_	INDIAN	045 - 058

