## **COMMAND & CONTROL PEDALS**



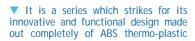
▼ These pedals are employed wheneverthere is a need to command or control the instrument condition by foot. For

example the keyboard player may use it for the sequencer's start/stop; the guitar player to activate an amplifier reverber

section and so on. In fact we can distinguish two basic groups: on-off and sustain •



## **STANDARD SERIES**



## PFS28

On-off control pedal, tough ABS, with 1.95m cable

PFS28	TECH INFO
Control	ON-OFF switch
Output	1.95 mt. fixed lead with
	ø 6.3 mm mono jack plug
Rating	0.3A/30V DC
Dimensions	70 (w) x 98 (d) x 28 (h) mm
Weight	0.2 kg
Volume (1 pcs)	0.00106 cbm
Master Pack	30 pcs

#PROEL

PFS28

material. The electronic components used are of the best quality  $\bullet$ 


P	FS 2 Q
г	「ンとコ

Sustain command pedal with polarity switch, tough ABS, with 1.95m cable

PFS29	TECH INFO
Command	unlatch (temporarily)
	push-button (SUSTAIN type)
Control	polarity switch
Output	1.95 mt. fixed lead with
	ø 6.3 mm mono jack plug
Rating	0.3A/30V DC
Dimensions	70 (w) x 98 (d) x 28 (h) mm
Weight	0.2 kg
Volume (1 pcs)	0.00106 cbm
Master Pack	30 pcs


































**SPROEL** 

PFS29